LAMP DMF2-B BRACKET FOR DMF2 AND DMFH2 INSTALLATION MANUAL

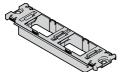
Thank you for selecting our product. Before starting installation, please read this manual thoroughly to ensure correct installation. Please keep this manual at hand for future reference.

ABOUT THE PRODUCT

Mounting bracket for DMF2 and DMFH2.

Various connectors such as LAN connector, USB connector, and enclosed type cable case can be assembled.

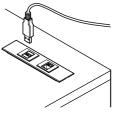
SPECIFICATIONS



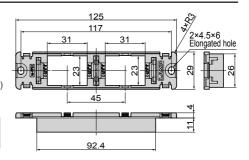
Screw

Wood mounted : Binding head tapping screw 4×16…2 pcs (Included) Metal mounted : Binding screw M4, Nut M4,and Plain washers Nominal Size4 (Not included)

Item Code	Item name	Number of slots
210-040-777	DMF2-B	2



Cover is not included.



PRECAUTIONS FOR SAFETY

Precautions for installation —

Caution If not followed, injury or damage may result.

It is necessary to mount the product on the place which can hold the weight of the installed parts and can bear the operating force of connectors.

-Precautions for use -

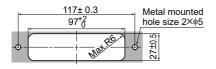
Caution If not followed, injury or damage may result.

So Do not paint the product to avoid damage.

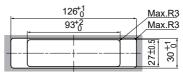
INSTALLATION

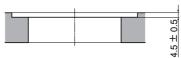
Drilling dimensions

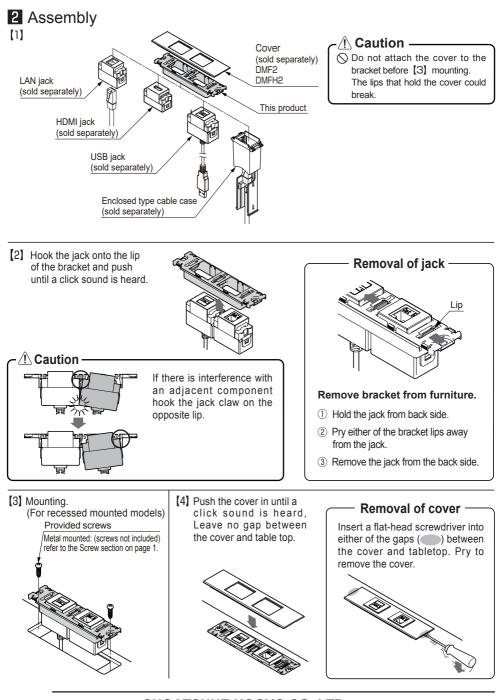
Surface mounted For DMF2



Recessed mounted For DMFH2







SUGATSUNE Toky Manual Phone

SUGATSUNE KOGYO CO.,LTD Tokyo, JAPAN Manufacturer of LAMP brand Products Phone: +81 (0)3 3866 2260 E-mail:export@sugatsune.co.jp