LAMP. GH-G02SH STAINLESS STEEL GRAVITY HINGE FOR **GLASS DOOR INSTALLATION MANUAL**

Thank you for selecting our product. Before starting installation, please read this manual thoroughly to ensure correct installation. Please keep this manual at hand for future reference.

ABOUT THE PRODUCT

- Usable in wet conditions such as shower rooms.
- The door will automatically close when it is within 70° degrees of the closed position.
- The door automatically opens when it is between 160° degrees and 70° degrees from the closed position.

SPECIFICATIONS

	Per 2 hinges	Per 3 hinges
Max. Door height	2100 mm	2400 mm
Max. Door width	800 mm	850 mm
Glass thickness	8 — 12 mm	
Max. Door weight ※1	45 kg	50 kg

*¹ Prioritize the load capacity when determining the glass size.

FOR YOUR SAFE WORK AND CORRECT INSTALLATION

Meaning of symbols



Ŵ Caution: If not followed, injury or damage may result.

- It is necessary to manufacture the frame with sufficient strength so that it endures the weight of the door and any impact upon opening/closing the door. Only use designated screws and ensure that they are fastened firmly. A frame with poor strength or loose screws might result in the door falling and causing injury.
- O Do not try to use this product for anything other than its original purpose. Do not use any part for applications outside of its specification.
- **Q** Follow the specified dimensions, specifications, and alignment of the door and frame. Warping, tilting or twisting of the frame or door may cause failure.
- I This product is a part for architectural fittings. After installation, please check the function and safety of the final product. Please inform the end user how to use the product safely.
- Use a tempered glass. Using shatter-proof film is recomended. For areas where the glass brackets grip, make sure to remove the shatter-proof film before installing.
- Q Make sure to check the screws for slack at regular intervals (one month from first usage, half a year, and then one time every year is recommended).

TOOL REQUIRED

Allen key

 $\bigcirc 4$

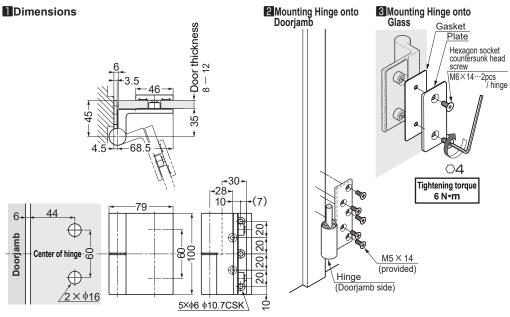
Philips screwdriver ① No.2

SCREWS

Provided screw Countersunk head screw M5 × 14 ... 5 pcs/hinge (for hinge fixed.)

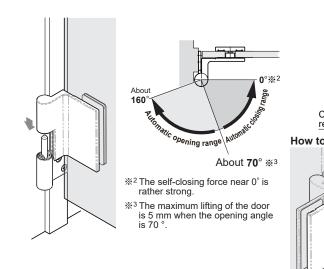
Sold separately (If screws are lost.) Countersunk head screw $M5 \times 15$ Hexagon socket countersunk head screw $M5 \times 15$

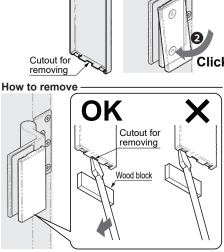
INSTALLATION Left-hand opening shown. The right-handed opening is symmetrical.



4 Hanging Door **5** Operation Check

6 Attaching / removing Cover





SUGATSUNE AMERICA, INC. California, USA Phone: +1 310 329 6373 =-mail:sales@sugatsune.com	SUGATSUNE SHANGHAI CO., LTD. Shanghai, CHINA Phone: +86 21 3632 1858 E-mail:amp@sugatsune.com.cn	SUGATSUNE KOGYO INDIA PRIVATE LIMITED Mumbai, INDIA Phone: +01 9867299597 E-mail:sales@sugatsune in Defini, INDIA Phone: +01 9867299597 +01 111 45093636	
Chicago, USA Phone: +1 630 317 7072 E-mail:sales@sugatsune.com	Guangzhou, CHINA Phone: +86 20 6639 3554 E-mail:lamp@sugatsune.com.cn		
SUGATSUNE CANADA, INC.	SUGATSUNE KOREA CO. LTD	E-mail:sales@sugatsune.in	

Montreal, CANADA Phone: +1 514 312 5267 E-mail:support@sugatsune.ca ISO9001(Japan Offices and Sugatsune America) and ISO14001(Chiba Production division and Logistics center), certified.

Incheon, KOREA Phone: +82 32 220 0603 E-mail:sales@sugatsune-korea.co.kr

2023.06 1425-36

SUGATSUNE KOGYO CO., LTD. Tokyo, JAPAN Phone: +81 3 3866 2260 E-mail:export@sugatsune.co.jp

```
SUGATSUNE KOGYO (UK) LIMITED
Reading, UK
Phone: +44 1189 272 955
E-mail:sales@sugatsune.co.uk
SUGATSUNE EUROPE GmbH
Düsseldorf, GERMANY
```

Phone: +49 211 53812 90 E-mail:sales@sugatsune.er