INSTALLATION MANUAL HGS3D-S160SH CONCEALED HINGE With 3-way Adjustable Function

Thank you for using our product. Before installation, please read this manual thoroughly to ensure correct installation. Please keep this manual at hand for future reference.

ABOUT THE PRODUCT

This product is a concealed hinge for indoor use to be recessed in the cut out on door and door frame.

3 way adjustment function allows vertical, horizontal, and depth adjustment.

DOOR SPECIFICATION

Min. Door thickness	36 mm
Max. Door weight	80 kg per 2 hinges, 100 kg per 3 hinges
Max. Door size	Width:900 mm, Height: 2400 mm

The required quantity of hinges depends on the stiffness and curvature of the door, so check the door and installation to determine the appropriate number of hinges.

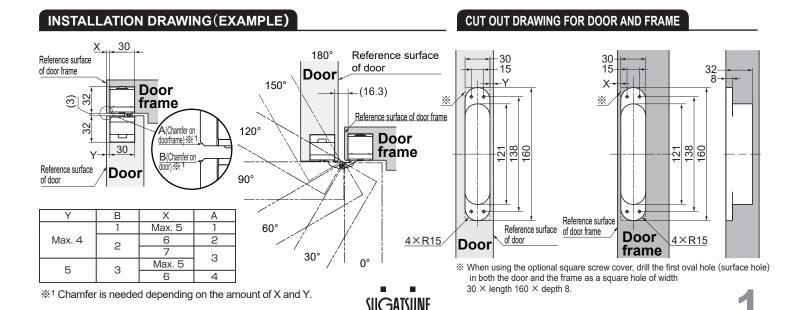
FOR YOUR SAFETY AND CORRECT INSTALLATION

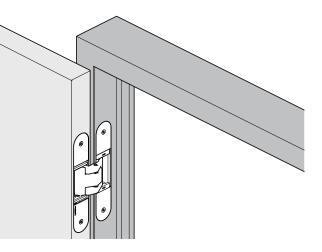
Meaning of symbols

 Warning Caution
 Openibilities
 Required

Caution If not followed, injury or damage may result.

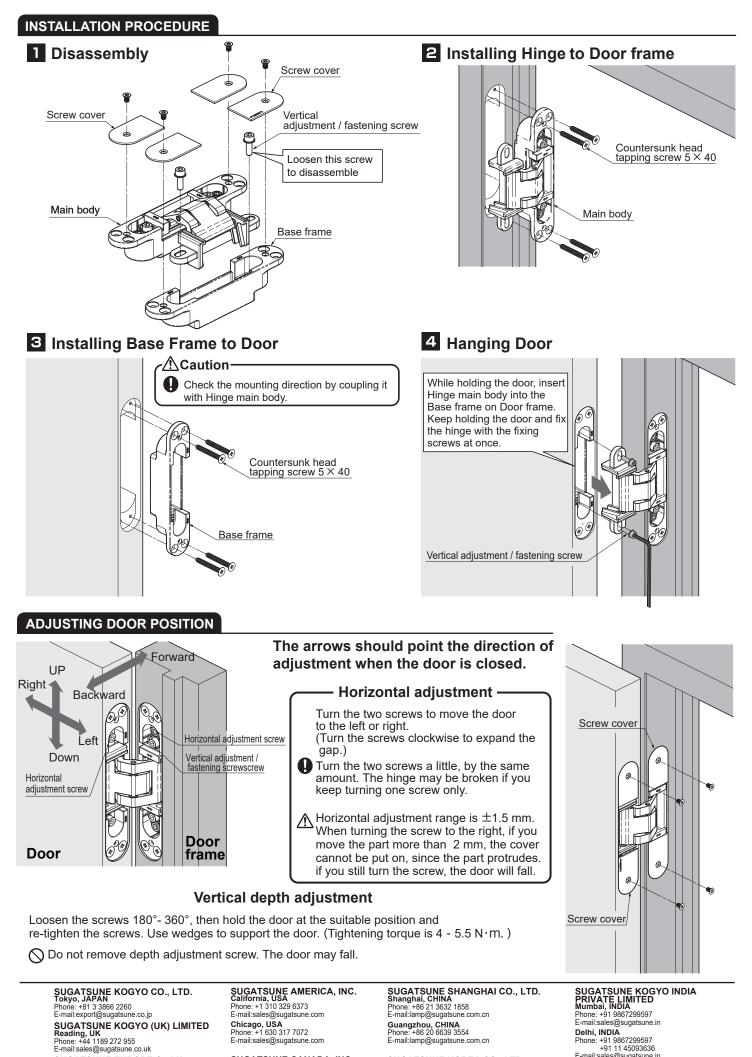
- Provide a frame that can withstand the weight and impact of opening and closing the door. Be sure to use the specified screws and tighten them securely. If the mounting strength is insufficient, the door may fall and cause injury.
- O Do not use this product for any other purpose, or with doors that are outside the specifications of this manual.
- Use in conjunction with a door closer is not recommended. For soft-close option, we recommend Sugatsune LDD-V or LDD-S door damper.
- Follow the specified dimensions, specifications, and alignment of the door and frame. Warping, tilting or twisting of the frame or door may cause failure.
- This product is a part for architectural fittings. After installation, please check the function and safety of the final product. Please inform the end user how to use the product safely.
- Make sure to check the screws for slack at regular intervals (one month from first usage, half a year, and then one time every year is recommended).
- If you hear noise during use, apply lubricant (Lithium spray grease) if necessary.





COMPONENT PARTS(PER BOX)

 Concealed hinge Screw cover 	2 pcs 4 pcs ×2 bags
\cdot Countesunk head tapping screw 5 \times 40 (Stainless steel)	4 pcs ×2 bags
• Hex Key 4 mm 2.5 mm 3 mm	1 pc 1 pc 1 pc



E-mail:sales@sugatsune.com SUGATSUNE CANADA, INC. Montreal, CANADA Phone: +1 514 312 5267 E-mail:support@sugatsune.ca

SUGATSUNE EUROPE GmbH Düsseldorf, GERMANY Phone: +49 211 53812 900 E-mail:sales@sugatsune.eu

E-mail:lamp@sugatsune.com.cn SUGATSUNE KOREA CO., LTD. Incheon, KOREA Phone: +82 32 220 0603 E-mail:sales@sugatsune-korea.co.kr

ISO9001(Japan Offices and Sugatsune America) and ISO14001(Chiba Production division and Logistics center), certified.

2023.06 1525-4e

E-mail:sales@sugatsune.in