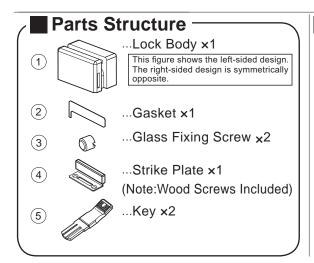
LAMP XL-GC02 Swing Door Lock Installation Manual

Thank you for purchasing our product. Read all instructions carefully before installation. Before starting installation, clear area of any hazardous objects. Be careful to avoid injury.

/!\ Caution

Using this product without observing the cautions may result in the product failure, accidental injury or installation failure.



Door Processing ~ C2 r 8 Figure A

Swing Door Lock Installation

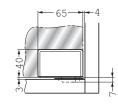


Figure B

Caution

- The applicable thickness of the glass is 5, 6 or 8mm.
- · If you have any questions on glass processing, please consult your glazing company.

1 Lock Body Installation

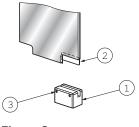
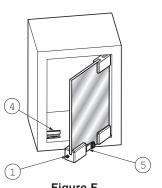


Figure C View from inside cabinet

Check that the glass fixing screws 3 are loosely set in the lock body (1). Fit the lock body on the glass door. Insert the gasket ② between the lock body and the outer side of the glass so that the glass does not get scratched.

Tighten the glass fixing screws.

3 Hanging Door



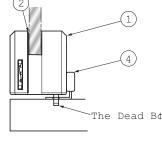


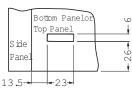
Figure F

Figure G

Attach the glass door to the cabinet.

Inserting the key 5 to the lock body 1 stores the dead bolt in the swing door lock. Close the door with the key inserted in the lock. After closing door remove the key and check that the door is locked.

2 Strike Plate Installation



Side ottom Panel Top Panel ∥-3.5

Figure D

Figure E

Strike plate 4 may be installed on top or bottom panel of cabinet.

Refer to Figure G. Locked dead bolt will be inserted to depth beyond strike plate.

Bore a hole(depth 6mm) into top or bottom panel as in

Set the strike plate 4 with wood screws as in Figure E.

∕!∖Caution -

Inserting the key unlocks the door and removing the key locks the door.

Always insert key before closing door.

Failure to do so may cause damage.

SUGATSUNE KOGYO CO.,LTD Tokyo, JAPAN

Tokyo, JAPAN
Phone: +81 (0)3 3866 2260 E-mail:export@sugatsune.co.jp Phone: +86 21 3632 1858

SUGATSUNE KOGYO (UK) LTD

SUGATSUNE EUROPE GmbH

SUGATSUNE SHANGHAI Co., LTD

E-mail:lamp@sugatsune.com.cn

Guangzhou, CHINA E-mail:lamp@sugatsune.com.cn

SUGATSUNE KOGYO INDIA PRIVATE LIMITED Mumbai, INDIA

SUGATSUNE AMERICA, INC

California, USA Phone: +1 310 329 6373 E-mail:sales@sugatsune.com

Chicago, USA Phone: +1 312 461 1081 E-mail:chicagoshowroom@sugatsune.com.

SUGATSUNE CANADA, INC.

Phone: +1 514 312 5267 E-mail:support@sugatsune.ca